# Therapeutic Drug Monitoring of Venlafaxine in an Everyday Clinical Setting: Analysis of Age, Sex and Dose Concentration Relationships

Morten Rix Hansen<sup>1,2</sup>, Ida Berglund Kuhlmann<sup>2</sup>, Anton Pottegård<sup>1</sup> and Per Damkier<sup>2,3</sup>

<sup>1</sup>Clinical Pharmacology and Pharmacy, University of Southern Denmark, Odense, Denmark, <sup>2</sup>Department of Clinical Biochemistry and Pharmacology, Odense University Hospital, Odense, Denmark and <sup>3</sup>Department of Clinical Research, University of Southern Denmark, Odense, Denmark

(Received 16 February 2017; Accepted 6 April 2017)

*Abstract:* Venlafaxine is a commonly used antidepressant agent. We aimed to provide detailed information on the associations between venlafaxine dose and concentrations of venlafaxine, by patient age and sex. From a therapeutic drug monitoring (TDM) database located at Odense University Hospital, Denmark, we identified all adults for whom the treating physician had requested clinical advice on the TDM result for venlafaxine between 2002 and 2012. We identified 1077 TDM samples of venlafaxine from 334 males and 743 females (median age 45 years), and the median daily dose was 225 mg. Median plasma concentration of venlafaxine and o-desmethylvenlafaxine (ODV) was 306 nmol/L and 861 nmol/L, respectively. The median dose-corrected serum level for venlafaxine was 1.49 nmol/L/mg, while the dose-corrected serum level of men and women were 1.21 nmol/L/ mg and 1.60 nmol/L/mg, respectively. The dose-corrected sum of venlafaxine and ODV was 8.91 nmol/L/mg (IQR 6.56–12.26) *versus* 5.52 nmol/L/mg (IQR 4.16–7.52) for patients above 64 years and below the age of 65 years, respectively. Dose-corrected plasma concentrations of venlafaxine and ODV are increased to a clinically significant degree in patients above the age of 64, and initiation of venlafaxine therapy in the elderly should be made cautiously and supported by drug measurements.

Depression is a common mental disorder in the adult population [1]. Epidemiological data have demonstrated a prevalence of all depressive syndromes deemed clinically relevant of 13.5% [2]. Women tend to be at higher risk of late-life depression than men [3]. A variety of pharmacological agents exist today as treatment for depression, and drug monitoring services are available for many of these drugs to support clinical observations. The clinical value thereof is subject to some controversy [4].

Venlafaxine is an antidepressant that inhibits both serotonin and norepinephrine reuptake [5]. Venlafaxine is metabolized to its active metabolite O-desmethylvenlafaxine (ODV) in the liver by the cytochrome P450 enzymes, with CYP2D6 playing a dominant role, and, to a lesser degree by CYP2C19 and CYP3A4. The formation of another, less important, metabolite N-desmethylvenlafaxine, is primarily catalysed by CYP2C19 [6]. The concentration of the active metabolite ODV and venlafaxine and the ratio of ODV to venlafaxine depend on the level of CYP2D6 activity [7]. CYP2D6 is polymorphically expressed resulting in distinct different phenotypes among individuals [8]. Together with other factors, such as age and sex, physiological factors and pharmacokinetic drug-drug interactions, this may influence the plasma drug concentration achieved at a given drug dose. Hence, the dose itself is not necessarily the only predictor of plasma concentration, adverse reaction profile or clinical efficacy. Therapeutic drug monitoring (TDM) provides a reasonable indirect estimation measurement of the relevant concentration in the central nervous system, as there is generally a correlation between plasma concentrations of psychotropic drugs and the concentration in the central nervous system [9]. The approved dose for venlafaxine is 75–375 mg per day [10]. Treatment within this range of doses is usually sufficient to reach a serum level (VEN + ODV) within the recommended therapeutic range of about 400–1500 nmol/L. This suggested therapeutic range is largely based on observational studies and expert opinion, whereas the true association with clinical efficacy remains unclear [4]. The age- and sex-related dose–concentration relationship for venlafaxine is still insufficiently elucidated [11– 14].

We present a large study on the associations between age, sex, venlafaxine dose and concentrations of venlafaxine and ODV within an everyday clinical setting of a drug monitoring service.

#### Methods

Setting. At the Department of Clinical Biochemistry and Pharmacology, Odense University Hospital, a TDM service providing analysis of venlafaxine and its main metabolite has been available since 2002. This service is offered to patients in the Region of Southern Denmark, comprising about 1,200,000 inhabitants. Dose and total venlafaxine concentrations have been entered in a database and annotated with clinical advice to physicians requesting such. Values of venlafaxine and ODV are automatically stored in the laboratory

Author for correspondence: Morten Rix Hansen, Clinical Pharmacology and Pharmacy, Department of Public Health, University of Southern Denmark, JB Winsløwsvej 19, 2, 5000 Odense C, Denmark (e-mail mrix@health.sdu.dk)

database and encoded with a unique personal identifier that automatically encodes age and sex. We merged these data to create a data set containing information on the following variables: dose, total venlafaxine, venlafaxine and ODV concentrations, age and sex.

Sample characteristics. The final data set consists of 1077 samples from unique individuals. A flow chart of the sample selection is presented in fig. 1. We only used the first recorded unique patient data from the database. All included samples had to include information on daily dose of venlafaxine and a detectable VEN serum concentration. All samples were drawn as trough samples, no less than 12 hr after dosing. Phenotypically poor metabolizers, defined as having an ODV/VEN ratio below 0.3, were excluded from the analysis [15].

Analytical methods. Venlafaxine and ODV were analysed by a validated and accredited (DANAK # 221) LC/MS-MS method. Briefly, serum proteins were precipitated with acetonitrile followed by centrifugation (4000 rpm for 20 min.). The supernatant was directly injected into a Phenomenex Kinetex C18 2.6  $\mu$ m 2.0  $\times$  50 mm column. Mobile phases were ammonium acetate (10 mmol/L) and acetonitrile. Venlafaxine and ODV were detected by selected reaction monitoring. Levels of detection and quantification were 10 and 30 nmol/L, respectively, for both analytes. Coefficients of variation were between 5% and 6% for venlafaxine and ODV at levels of 100 and 1300 nmol/L. Bias was between 1% and 3% for both analytes at levels of 100 and 1300 nmol/L.

Plasma concentrations given in mass units can be converted to molar units by multiplication with the conversion factor (CF) nmol/ L = ng/mL x CF; such is 3.61 for VEN and 3.80 for ODV, respectively. For simplicity, we used a conversion factor of 3.70 for the sum of ODV and VEN [4].

*Statistical analysis.* Data are presented as medians and interquartile range [IQR] values. After logarithmic transformation of continuous variables (concentrations), inferential analyses were performed with ANOVA followed by Tukey's post hoc test or unpaired *t*-test as appropriate; correlation coefficients were calculated using Pearson's correlation. The analysis was performed in (STATA 14, Stata Corp, Texas 14, USA).

### Results

In total, 1077 TDM samples were included in the analysis, comprising 31% (n = 334) males and with a median age of

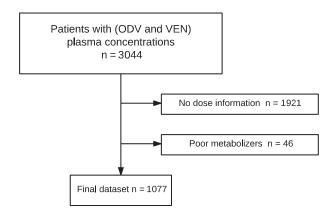


Fig. 1. Flow chart of excluded patients and samples.

45 years (IQR 34–59) and 18% (n = 196) being older than 64 years. The data are presented in Table 1.

## Dose and serum levels.

The median daily dose was 225 mg (IQR 150–225). Serum concentrations of VEN and ODV and the sum of both varied on different dose levels (fig. 2A–C). The median plasma concentration of VEN and ODV was 306 nmol/L (IQR 156–601) and 861 nmol/L (IQR 600–1260), respectively; 60% of the analysed serum levels were within the recommended therapeutic range; 37% were above the range and 3% were below the range. 0.1% received above and 0% below the recommended dose range in Denmark of 75–375 mg [10]. The median dose-corrected serum level for VEN was 1.49 nmol/L/mg (IQR 0.77–2.66) and 4.17 nmol/L/mg (IQR 2.99–5.88) for ODV and for the sum of VEN and ODV, it was 6.00 nmol/L/mg (IQR 4.41–8.28). There was a statistically positive correlation between dose and concentration of VEN, ODV and the sum of both with r-values of 0.35, 0.38 and 0.43, respectively (p < 0.0001).

## Sex and age.

The median dose and dose-corrected serum levels of (VEN + ODV) in men and women were 225 mg, 5.19 nmol/ L/mg and 225 mg, 6.38 nmol/L/mg, respectively. Females had a significantly higher dose-corrected serum concentration of parent compound, ODV and the sum of both compounds. The influence of sex and age on the distribution of serum concentrations in relation to the recommended therapeutic range is shown in Table 1 and Fig. 3A and B. The dose-corrected sum of the parent compound, and ODV was 8.91 nmol/L/mg (IQR 6.56–12.26) *versus* 5.52 nmol/L/mg (IQR 4.16–7.52) above the age of 64 years and below the age of 65, respectively. We observed a serum concentration above the recommended therapeutic range in 42% of the females and 27% of the males; 59% of the population over 64 years of age had a serum concentration above the recommended therapeutic range.

In a *post hoc* analysis, we verified that the observed association with age was consistent when stratifying by sex, and conversely, that the association with female sex was seen for both young and old patients (Table 1).

## Discussion

This is one of the largest studies from a broad, unselected, everyday clinical setting, on the relationship between dose, age, sex and plasma concentrations of VEN and ODV. We found a clinically important impact of age on the serum concentrations of VEN and its active metabolite ODV, with doseadjusted serum levels increasing with age. Conversely, the higher serum levels among women compared to men are, while statistically significant, not likely to be of clinical relevance.

A major strength of this study is the large number of TDM samples (N = 1077). As the samples were from an entire region rather than a single psychiatric outpatient clinic, this adds to the generalizability of our results. It has been

	Table 1.
Age and sex related differences in dose, C/D	VEN, C/D ODV, C/D SUM and Ratio ODV/VEN

	N	Daily Dose (mg) (Median, 75% IQR)	Dose-corrected serum level (nmol/L/mg): (Median, 75% IQR)			Ratio
			VEN	ODV	VEN + ODV	ODV/VEN
Males	334	225 (150-225)	1.21 (0.65–2.31)	3.70 (2.68-5.41)	5.19 (3.79–7.40)	3.33
Females	743	225 (150-225)	1.60 (0.88-2.80)	4.39 (3.21-6.10)	6.38 (4.71-8.75)	3.06
t-test		0.64	< 0.001	< 0.001	< 0.001	0.03
<65 years	881	225 (150-225)	1.31 (0.72-2.43)	3.84 (2.86-5.33)	5.52 (4.16-7.52)	3.12
≥65 years	196	225 (150-225)	2.32 (1.38-4.22)	6.04 (4.49-8.63)	8.91 (6.56-12.26)	2.88
t-test		< 0.001	< 0.001	< 0.001	< 0.001	0.02
Male $< 65$ years	285	225 (150-225)	1.13 (0.59-1.98)	3.55 (2.51-4.77)	4.88 (3.60-6.76)	3.29
Women $< 65$ years	596	225 (150-225)	1.43 (0.78-2.64)	4.04 (3.05-5.50)	5.91 (4.48-7.79)	3.10
t-test		0.99	< 0.001	< 0.001	< 0.001	< 0.05
Males $\geq 65$ years	49	150 (150-225)	2.18 (1.15-4.17)	5.83 (3.78-7.31)	8.31 (5.73-11.42)	3.48
Women $\geq 65$ years	147	225 (150-225)	2.40 (1.47-4.25)	6.08 (4.76-8.79)	9.23 (6.73-12.29)	2.79
t-test		0.06	0.68	0.91	0.85	0.64
<150 mg	46	75 (75–75)	1.83 (1.00-3.83)	6.27 (5.44-9.87)	8.74 (6.71-13.69)	3.54
150–225 mg	807	225 (150-225)	1.40 (0.74-2.52)	4.20 (3.03-5.90)	5.86 (4.38-8.28)	3.28
>225 mg	224	300 (300-300)	1.79 (0.96-2.98)	3.81 (2.72-5.31)	6.00 (4.42-7.72)	2.35
150-225 mg versus <150 mg*			0.012	< 0.001	< 0.001	< 0.001
>225 mg versus <150 mg*			0.187	< 0.001	< 0.001	0.075
150-225 mg versus >225 mg*			0.118	0.015	0.580	< 0.001

\*ANOVA.

demonstrated that each region in Denmark is demographically representative of the entire country of Denmark [16]. In Denmark, all citizens are given a unique personal identification number and this number is registered on each blood sample taken, ensuring information on both sex and age. This minimizes the need to exclude participants due to lack of basic demographic data. A main limitation pertains to selection bias as we have no way to ascertain why decisions were made to measure drug concentrations or how many per cent of actual venlafaxine-treated patients are referred for measurement of drug concentration. It is likely that the TDM database and our sampling thereof contain data from a disproportionately high fraction of patients that are clinically not responding satisfactorily. Whether these patients also display different doseadjusted serum levels remains unknown. We did not have access to information on concomitant medications or smoking. Other studies have shown that in comparison with patients treated with venlafaxine as monotherapy, concomitant medications can significantly decrease the ratio between ODV/VEN, and smoking was shown to lead to a lower dose-corrected concentration of ODV although not statistically significant [11,14]. Currently, only the extended formulation of venlafaxine is available, and we were unable to discriminate between immediate release formulations and extended release formulations of venlafaxine in the data set.

In accordance with findings in other similar studies, we found a widespread difference in the absolute and dose-corrected interindividual serum concentrations of venlafaxine, ODV and the sum thereof [11,14]. Patients above the age of 64 years had significantly higher dose-corrected serum levels of VEN, ODV and the sum of both compounds. In this study, the difference in dose-corrected trough values of the sum amounted to 61%, which is clearly of clinical relevance. In particular, it is noticeable that ODV trough concentrations rose

by about 57% which, as ODV is pharmacologically active, is highly likely to be of clinical relevance. This could possibly signify that the renal elimination of ODV be compromised by the physiologically decreasing renal function in the elderly [17]. Urinary recovery of ODV in its unconjugated or conjugated form accounts for about 55% of an oral dose of venlafaxine [10]. In alignment with this finding, Unterecker *et al.* and Reis *et al.* reported that patients above the age of 59 and 65 years, respectively, were treated with significantly lower doses than the younger population and had significantly higher dose-corrected serum concentrations of venlafaxine and its active metabolite ODV when compared with the younger patients [11,14]. In accordance with the findings by Reis *et al.* [12], we did not observe a difference according to age in the ODV/VEN ratio.

The patients in our study were generally treated with lower doses of venlafaxine compared with similar studies [11–14]. Our median dose-corrected serum level for the sum of VEN and ODV at 6.00 nmol/L/mg (see methods for conversion of units) is in accordance with the results of Sigurdsson and Unterecker, reporting 6.6 and 7.9 nmol/L/mg, respectively [13,14]. Reis *et al.* reported a dose-corrected serum concentration of VEN at 1.5 nmol/L/mg and at 1.1 nmol/L/mg for ODV [11]. The venlafaxine concentration is similar to our result where the median dose-corrected value for VEN was 1.49 nmol/L. However, the concentration of ODV in our study was 4.17 nmol/L/mg, which is somewhat higher than the one observed by Reis *et al.* [11]. Our results are, however, in accordance with Unterecker who reported a mean dose-corrected serum level of ODV of 4.9 nmol/L/mg [14].

Comedication is more common among the elderly due to multiple comorbid conditions that increase the risk of drugdrug interactions. A study in 877 older patients in nursing homes showed that drug-drug interactions were a potential

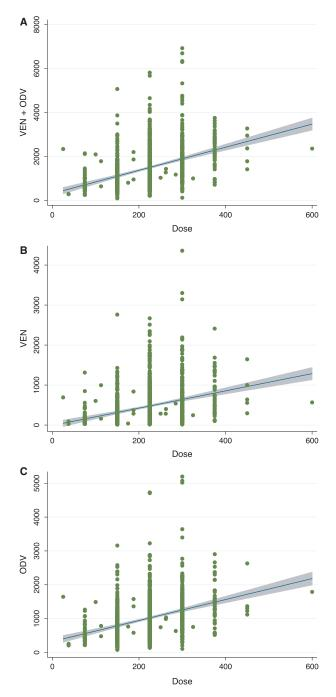


Fig. 2. (A) Dose–concentration plots for sum of V+ODV. (B) Dose– concentration plots for VEN. (C) Dose–concentration plots for sum ODV.

issue among 26% [18]. It is possible that part of the high serum concentration among the elderly in our study is due to, in our data set, unverifiable drug–drug interactions.

We found a statistically significant difference between men and women as women had a 23% increased trough value of the sum of venlafaxine and ODV. A part of the explanation might be due to the female physiology, as women tend to have lower body-weight and a smaller blood volume. The volume of distribution for venlafaxine and

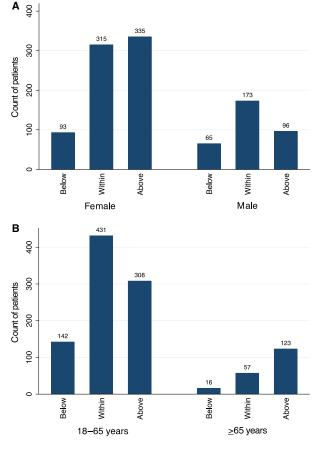


Fig. 3. (A) Relationship between sex and the distribution of serum levels with respect to the recommended therapeutic range. (B) Relationship between age and the distribution of serum levels with respect to the recommended therapeutic range.

ODV is about 6–7 L/kg [10]. At such distribution characteristic, reduced volume of distribution in females may result in a slightly increased plasma concentration of drug and metabolite. Hydroxylation and glucuronidation occur at a slower rate and the renal clearance is lower in women than in men, which may also contribute to the observed findings [19]. These results are comparable to results from other studies [12–14].

Some differences in trough concentration levels of the sum of VEN and ODV with respect to different strata of doses were found. Generally, ODV concentrations and ODV/VEN ratio decreased with increasing doses. This may signify partial saturation of the metabolic capacity of CYP2D6. Theoretically, this observation could also be due to the presence of poor metabolizers in the older age groups. We believe this to be unlikely as all individuals classifiable as phenotypically poor metabolizers were excluded.

In conclusion, we found that age has a clinically important impact on the serum concentrations of venlafaxine and its active metabolite. We suggest that venlafaxine in the elderly be initiated carefully at a low dose and slowly titrated to the lowest effective dose supported by measurements of venlafaxine and its active metabolite.

## References

- 1 Kessler RC, Chiu WT, Demler O, Merikangas KR, Walters EE. Prevalence, severity, and comorbidity of 12-month DSM-IV disorders in the national comorbidity survey replication. Arch Gen Psychiatry 2005;62:617–27.
- 2 Beekman AT, Copeland JR, Prince MJ. Review of community prevalence of depression in later life. Br J Psychiatry 1999;**174**:307–11.
- 3 Luppa M, Sikorski C, Luck T, Ehreke L, Konnopka A, Wiese B *et al.* Age- and gender-specific prevalence of depression in latest-life–systematic review and meta-analysis. J Affect Disord 2012;**136**:212–21.
- 4 Hiemke C, Baumann P, Bergemann N, Conca A, Dietmaier O, Egberts K *et al.* AGNP consensus guidelines for therapeutic drug monitoring in psychiatry: update 2011. Pharmacopsychiatry 2011;44:195–235.
- 5 Harvey AT, Rudolph RL, Preskorn SH. Evidence of the dual mechanisms of action of venlafaxine. Arch Gen Psychiatry 2000;57:503–9.
- 6 Fogelman SM, Schmider J, Venkatakrishnan K, von Moltke LL, Harmatz JS, Shader RI *et al.* O- and N-demethylation of venlafaxine *in vitro* by human liver microsomes and by microsomes from cDNA-transfected cells: effect of metabolic inhibitors and SSRI antidepressants. Neuropsychopharmacology 1999;20: 480–90.
- 7 Otton SV, Ball SE, Cheung SW, Inaba T, Rudolph RL, Sellers EM. Venlafaxine oxidation *in vitro* is catalysed by CYP2D6. Br J Clin Pharmacol 1996;**41**:149–56.
- 8 Ingelman-Sundberg M. Pharmacogenetics of cytochrome P450 and its applications in drug therapy: the past, present and future. Trends Pharmacol Sci 2004;25:193–200.
- 9 Burke MJ, Preskorn SH. Therapeutic drug monitoring of antidepressants: cost implications and relevance to clinical practice. Clin Pharmacokinet 1999;37:147–65.

- 10 D.SP.NR 23315. PRODUKTRESUMÉ for Venlafaxin "Orifarm", hårde depotkapsler (Orifarm Generics). Sundhedsstyrelsen (Danish Health and Medicines Authority); 2016
- 11 Reis M, Lundmark J, Björk H, Bengtsson F. Therapeutic drug monitoring of racemic venlafaxine and its main metabolites in an everyday clinical setting. Ther Drug Monit 2002;24:545–53.
- 12 Reis M, Aamo T, Spigset O, Ahlner J. Serum concentrations of antidepressant drugs in a naturalistic setting: compilation based on a large therapeutic drug monitoring database. Ther Drug Monit 2009;**31**:42–56.
- 13 Sigurdsson HP, Hefner G, Ben-Omar N, Köstlbacher A, Wenzel-Seifert K, Hiemke C *et al.* Steady-state serum concentrations of venlafaxine in patients with late-life depression. Impact of age, sex and BMI. J Neural Transm (Vienna) 2015;**122**:721–9.
- 14 Unterecker S, Hiemke C, Greiner C, Haen E, Jabs B, Deckert J et al. The effect of age, sex, smoking and co-medication on serum levels of venlafaxine and O-desmethylvenlafaxine under naturalistic conditions. Pharmacopsychiatry 2012;45:229–35.
- 15 Kandasamy M, Srinivas P, Subramaniam K, Ravi S, John J, Shekar R *et al.* Differential outcomes from metabolic ratios in the identification of CYP2D6 phenotypes–focus on venlafaxine and Odesmethylvenlafaxine. Eur J Clin Pharmacol 2010;66:879–87.
- 16 Henriksen DP, Rasmussen L, Hansen MR, Hallas J, Pottegård A. Comparison of the Five Danish Regions Regarding Demographic Characteristics, Healthcare Utilization, and Medication Use–A Descriptive Cross-Sectional Study. PLoS ONE 2015;10:e0140197.
- 17 Mühlberg W, Platt D. Age-dependent changes of the kidneys: pharmacological implications. Gerontology 1999;45:243–53.
- 18 Boyce RD, Handler SM, Karp JF, Hanlon JT. Age-related changes in antidepressant pharmacokinetics and potential drug-drug interactions: a comparison of evidence-based literature and package insert information. Am J Geriatr Pharmacother 2012;10:139–50.
- 19 Marazziti D, Baroni S, Picchetti M, Piccinni A, Carlini M, Vatteroni E *et al.* Pharmacokinetics and pharmacodynamics of psychotropic drugs: effect of sex. CNS Spectr 2013;18:118–27.